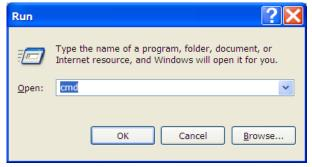
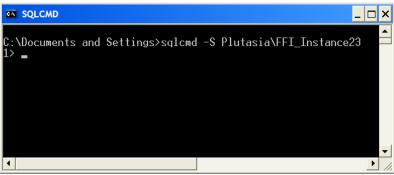
How to Reset Your SQL Password

To reset your SQL password you will need to have administrative privileges. Follow the steps below:

- 1) Login in to the machine hosting the SQL database (Must have admin privileges)
- 2) Open a the run command by clicking **Start** > **Run**
- 3) In the Open field type **cmd**, then click **OK**

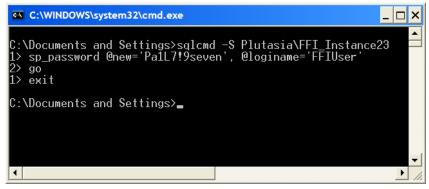


4) Type the command: **sqlcmd** –**S SQLSERVER****SQLEXPRESS** where SQLSERVER is replace with the name of your database server and SQLEXPRESS is replaced with the name of your instance. Then press Enter.



- 5) Type the command: **sp_password** @**new** = '**newpassword'**, @**loginame** = '**username**' replacing the *newpassword* with the new password you want to use, and the *username* with your user login name. Press Enter.
- 6) Type Go, then press Enter

7) Type Exit, then press Enter



8) If FFI is open, close it. Open FFI and log in by typing your username in the *User Name* field and your SQL password in the *Password* field. You are now ready to use FFI.